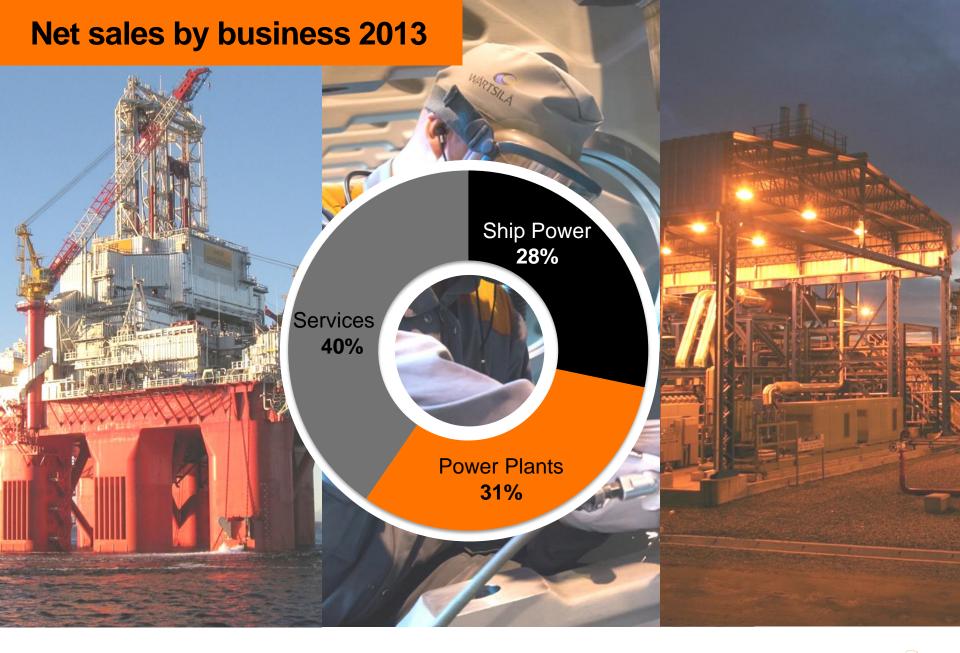


# WÄRTSILÄ CORPORATION NAVIGATING THE NORDICS SEMINAR

10 JUNE 2014

Marco Wirén, EVP & CFO







# **Key figures**

MEUR	2013	2012
Order intake	4872	4 940
Order book at the end of the period	4426	4 492
Net sales	4654	4 725
Operating result before non-recurring items	<b>520</b>	517
% of net sales	11.2	10.9
Earnings/share, EUR	1.98	1.72
Cash flow from operating activities	578	153
Net interest-bearing debt at the end of the period	276	567
Gross capital expenditure	134	513
Gearing	0.15	0.32

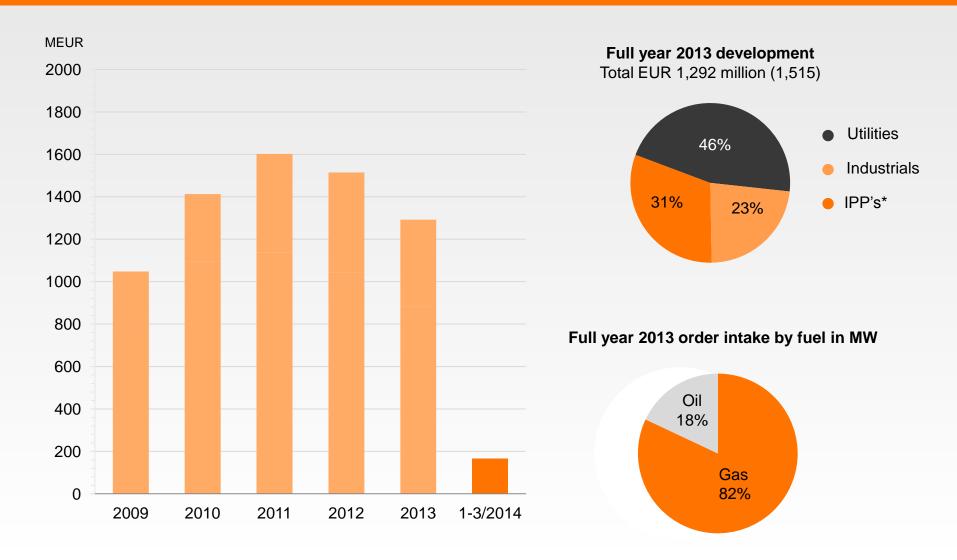
#### **Power Plants**



We provide superior value to our customers with our distributed, flexible, efficient and environmentally advanced energy solutions, which enable a transition to a more sustainable and modern energy infrastructure.

# Market trends and drivers The growth of electricity demand is strongly connected to GDP development, electrification and increasing standard of living Demand for sustainability and focus on climate change Rapid growth of intermittent renewable generation, combined with escalating daily, weekly and seasonal demand fluctuation, increases the need for flexibility Increasing role of gas, especially as a balancing fuel Aging installed capacity drives investments in new technologies The world needs affordable, clean, flexible and reliable power.

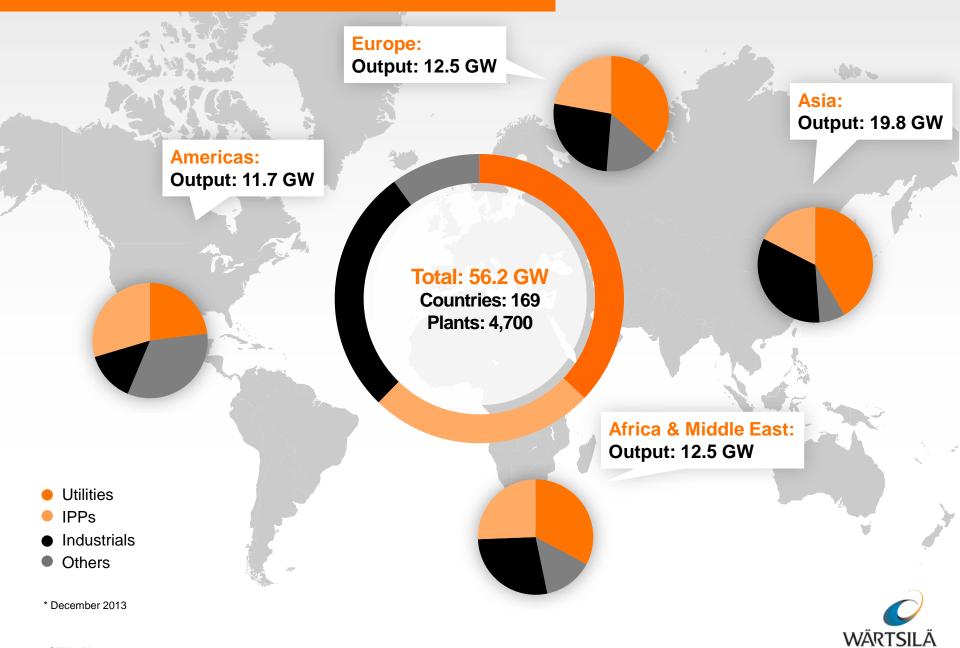
# Power Plants order intake by customer segment



<sup>\*</sup>IPP = Independent Power Producer

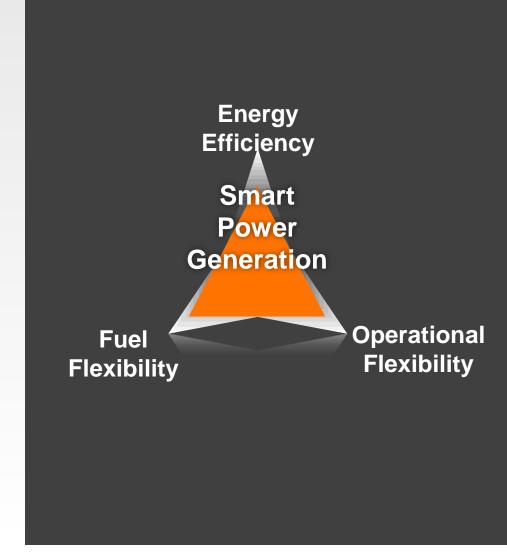


#### **Power Plants installed base**

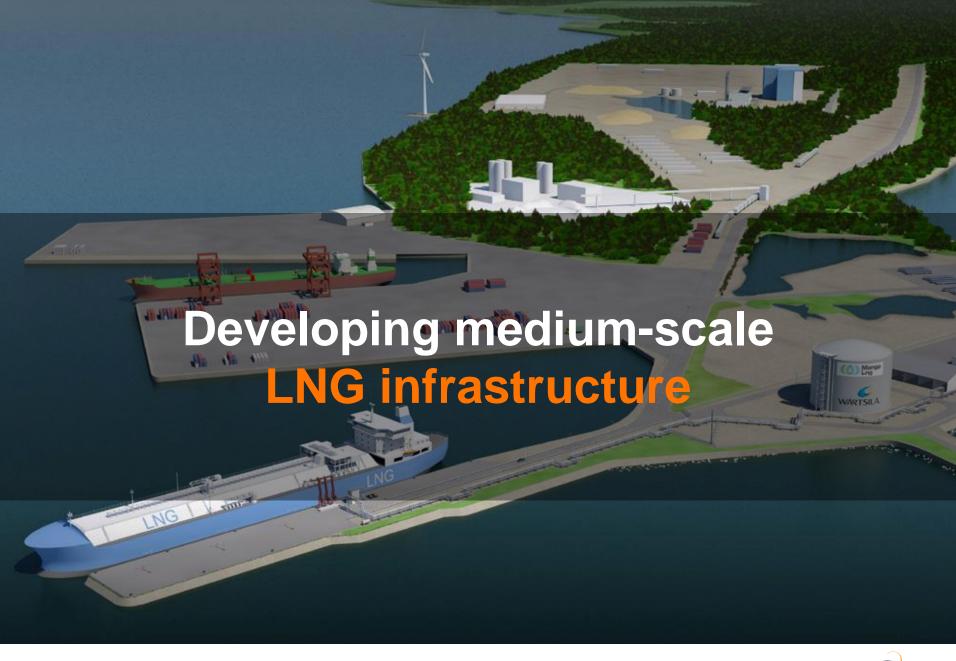


## **Power Plants' strategic focus**

- Maintain leading position HFO & dual-fuel power plants
- Grow in the large utility gas power plants by capturing market share from gas turbines
- Grow in biofuel power plants by enabling a wide fuel range
- Grow in special applications nuclear emergency power, combined heat & power, oil & gas and LNG infrastructure









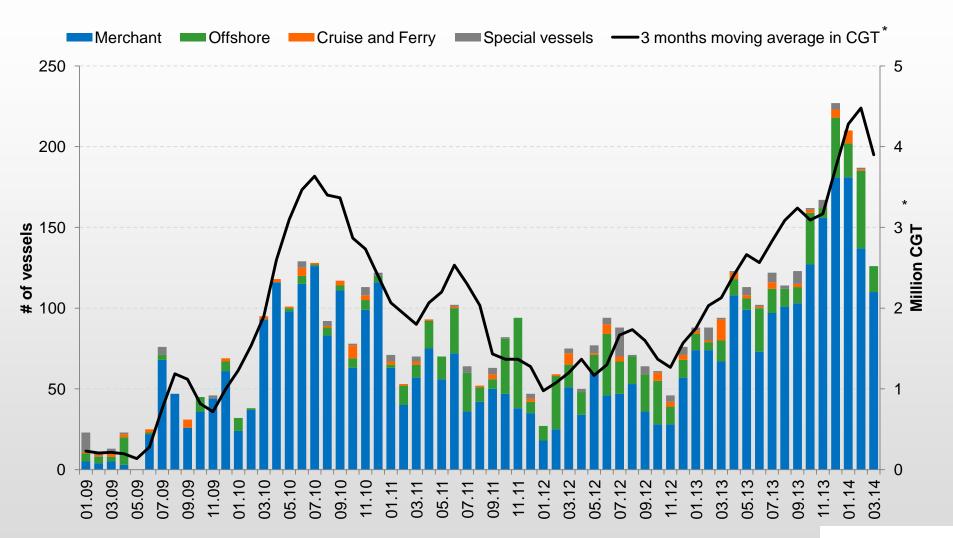


#### **Market trends and drivers**

- Development of the global economy drives seaborne trade
- Development of oil & gas prices stimulates investments in exploration and production of offshore oil & gas
- Increasing focus on energy efficiency and environmental performance
- Environmental regulations drive demand for environmental solutions and gas as a marine fuel



# Good activity in vessel contracting

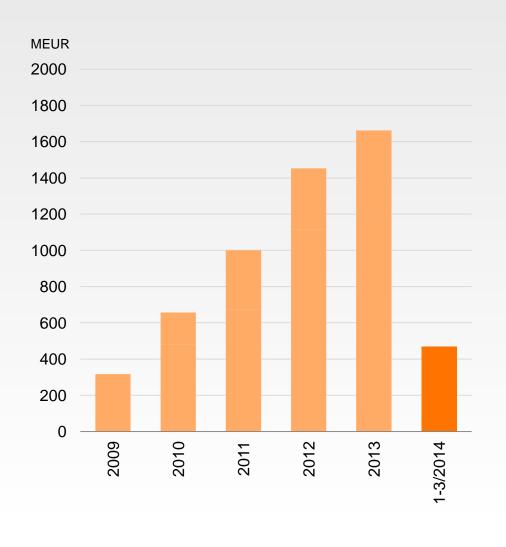


Source: Clarkson Research Services

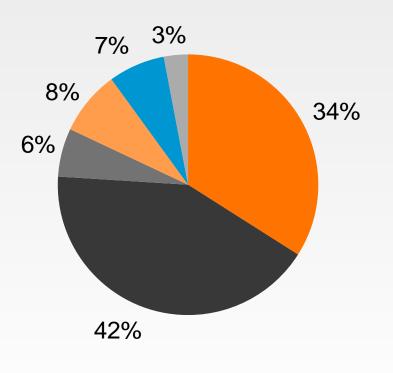


<sup>\*</sup> CGT= gross tonnage compensated with workload

# **Growth in Ship Power order intake**



#### Full year 2013 development



- Merchant
- Offshore
- Other
- Special vessels
- Cruise and ferry
- Navy

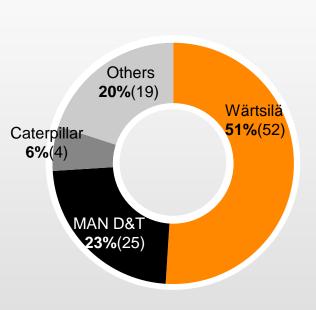


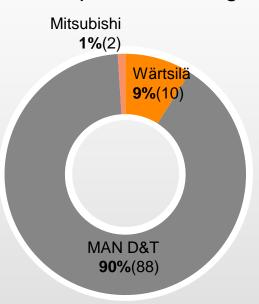
# Ship Power market Market position of Wärtsilä's marine engines

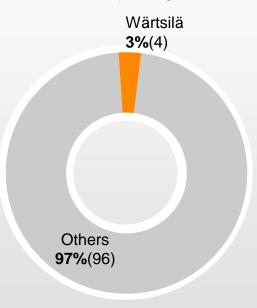
Medium-speed main engines

Low-speed main engines

Auxiliary engines







Total market volume last 12 months: 3,787 MW (4,137)

Total market volume last 12 months: 31,017 MW (22,935)

Total market volume last 12 months: 6,895 MW (5,966)

Wärtsilä's market shares are calculated on a 12 months rolling basis, numbers in brackets are from the end of the previous quarter. The calculation is based on Wärtsilä's own data portal.




# The most complete marine offering on earth




## Ship Power's strategic goal

To be recognised as the leading provider of innovative products and integrated solutions in the marine and oil & gas industry.

Leader in







Through offering

- Lifecycle solutions for ship owners and operators
- Integrated solutions for the shipbuilding industry, owners and operators
- The most competitive products and delivery process for the marine industry

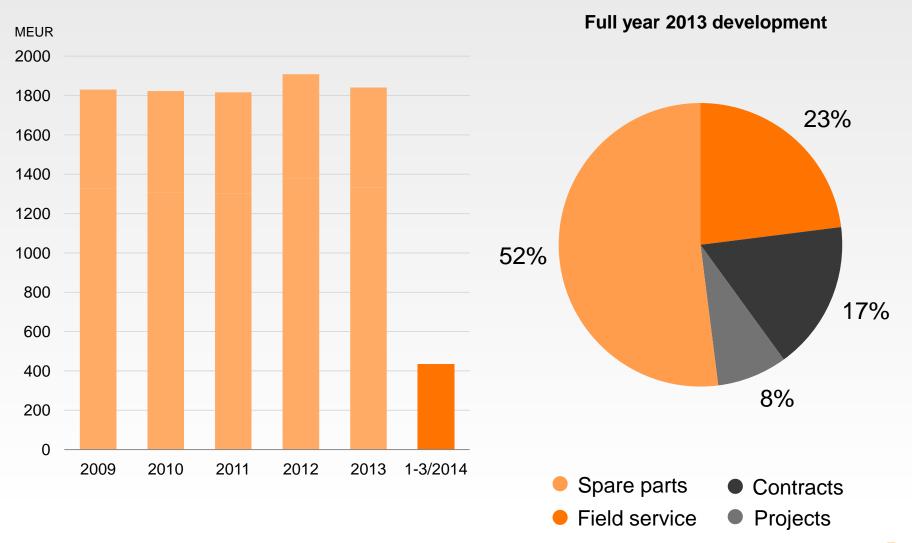


# Wärtsilä Services' global network



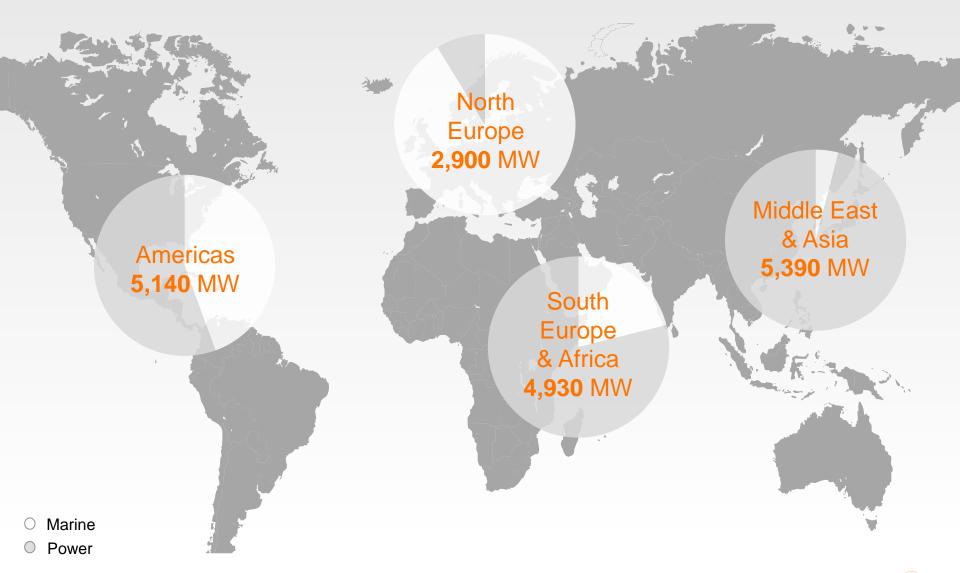


# Stable development in Services





# Wärtsilä's service agreements around the world



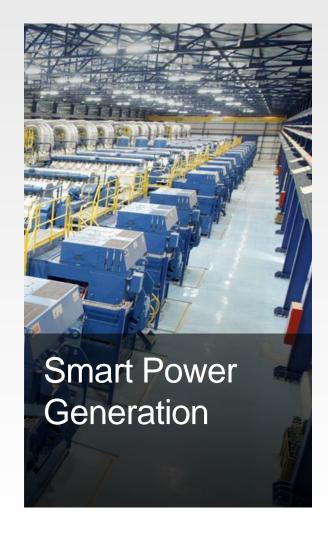


# Differentiated service offering through modularisation





# Positioned for growth even in challenging markets















IR Contact:

Natalia Valtasaari Director, Investor Relations

Tel. +358 (0) 40 187 7809

E-mail: natalia.valtasaari@wartsila.com