

WÄRTSILÄ CORPORATION DANSKE BANK NAVIGATING THE NORDICS 2017

31.5.2017 Natalia Valtasaari, Director, Investor & Media Relations



This is Wärtsilä Net sales by business 1-3/2017



ENERGY SOLUTIONS, 24%



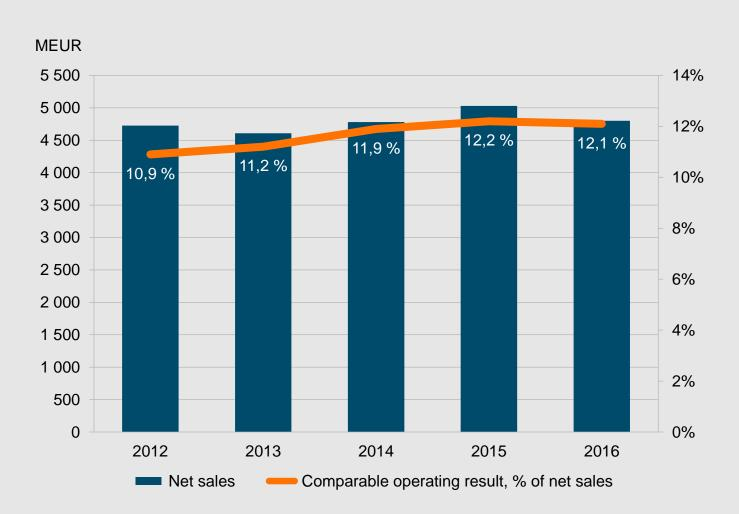
MARINE SOLUTIONS, 28%







Net sales and profitability



First quarter development



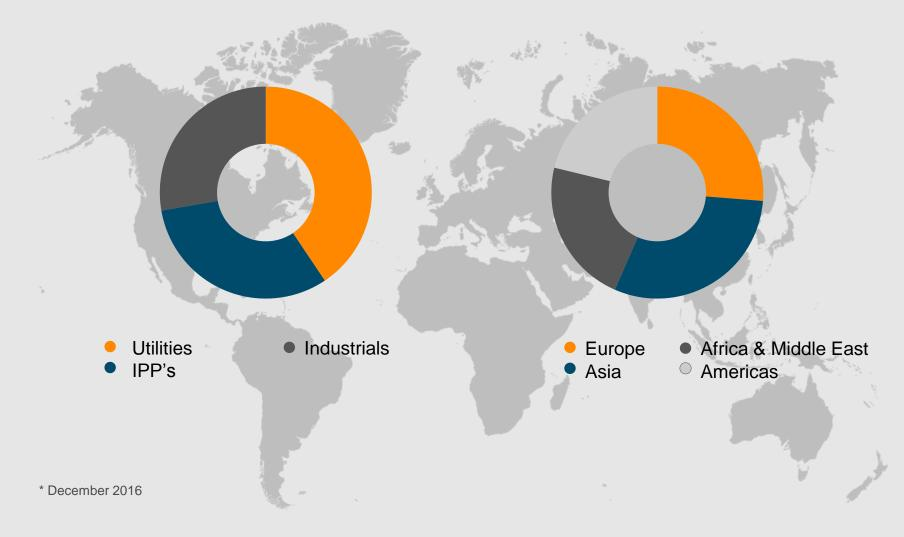
Figures for 2012-2013 include both discontinued and continuing operations.



PUBLIC



>4,700 power plants in 176 countries




© Wärtsilä PUBLIC



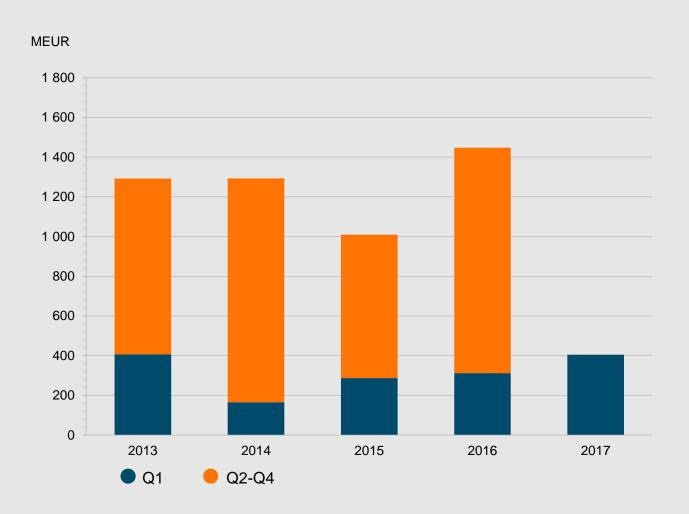
Market trends & drivers

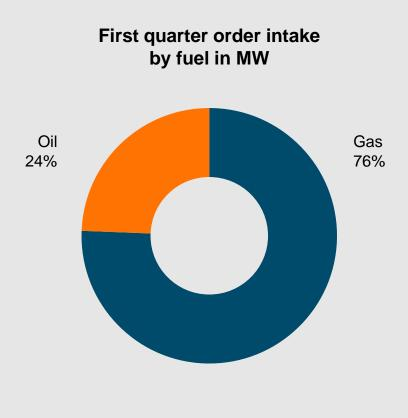
- Economic growth, electrification and increased standard of living
- Growth in sustainable energy and reducing carbon emissions
- Rapid growth of intermittent renewable generation and escalating demand fluctuation
- Natural gas replacing other fossil fuels
- Ageing installed capacity driving investments in new technologies





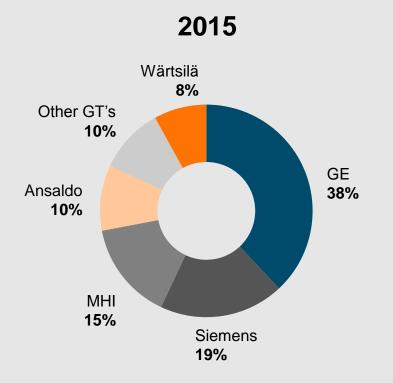
Strong ordering activity in Energy Solutions

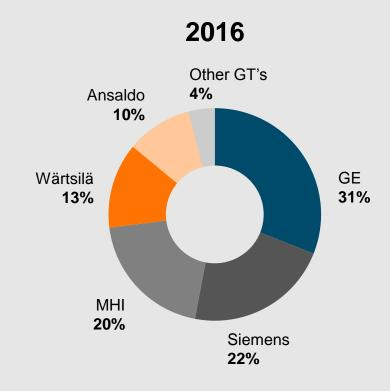






Market for gas and liquid fuel power plants, <500 MW





<500 MW market volume: 26.1 GW (26.2)

Market data includes all Wärtsilä power plants and other manufacturers' gas and liquid fuelled gas turbine based power plants with prime movers above 5 MW, as well as estimated output of steam turbines for combined cycles. The data is gathered from the McCoy Power Report. Other combustion engines not included. In engine technology Wärtsilä has a leading position.

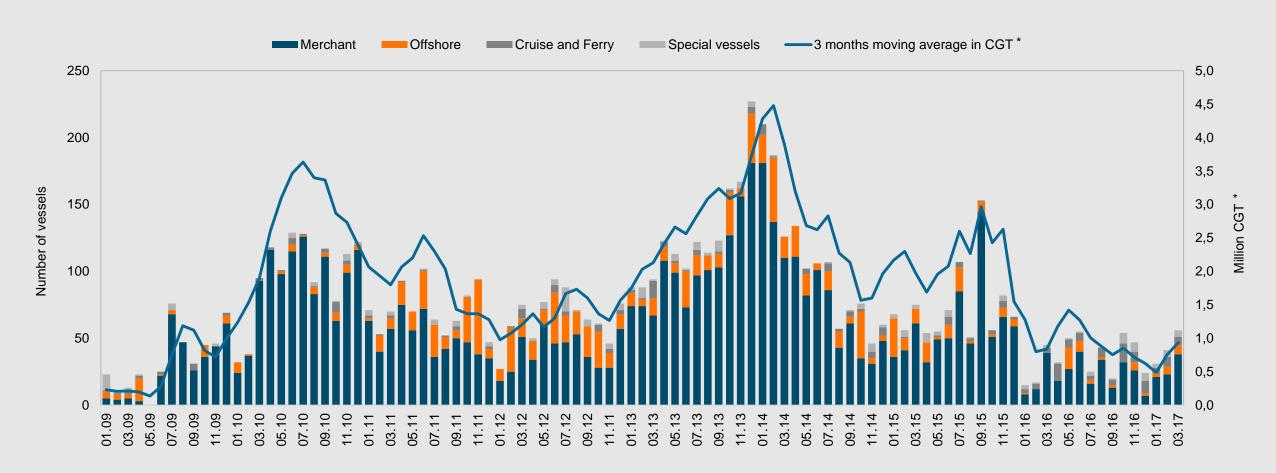
© Wärtsilä PUBLIC Navigating the Nordics 2017 31 May 2017







Marine market environment continues to be soft



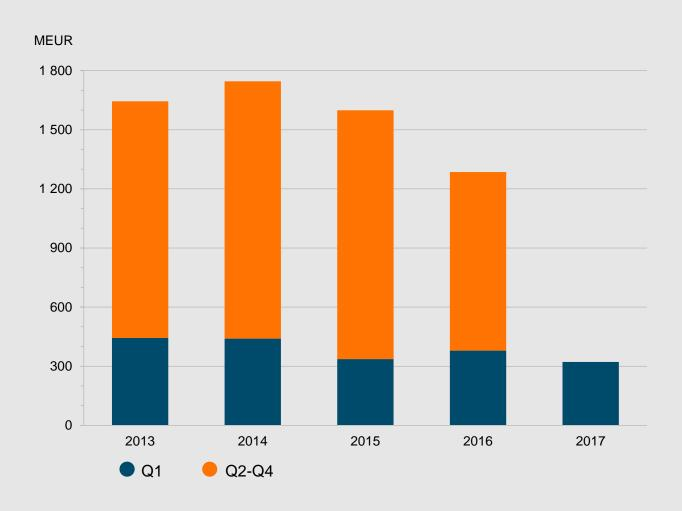
Source: Clarkson Research Services, figures exclude late contracting

© Wärtsilä

^{*} CGT= gross tonnage compensated with workload

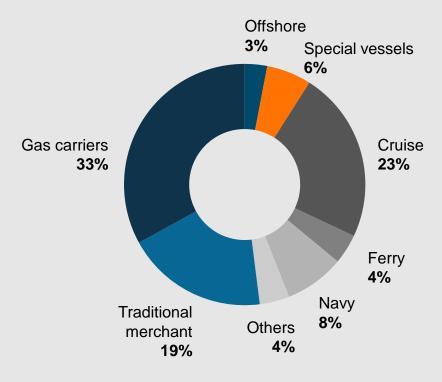


Marine Solutions' order intake satisfactory



First quarter development

Total EUR 322 million (379)



PUBLIC © Wärtsilä



Strategy

LEADER IN

EFFICIENCY

GAS AND DUAL-FUEL SOLUTIONS ENVIRONMENTAL SOLUTIONS



THROUGH OFFERING

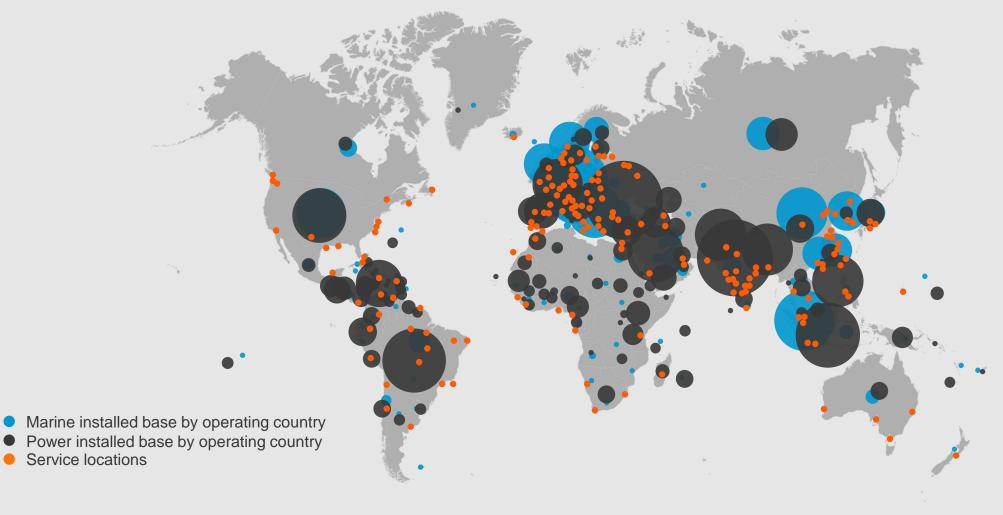
- Lifecycle solutions for ship owners and operators
- Integrated solutions for the shipbuilding industry, owners and operators
- The best customer value and customer experience in the marine industry

© Wärtsilä PUBLIC



We are where our customers need us to be


11,000 service professionals in 70 countries, 160 locations...





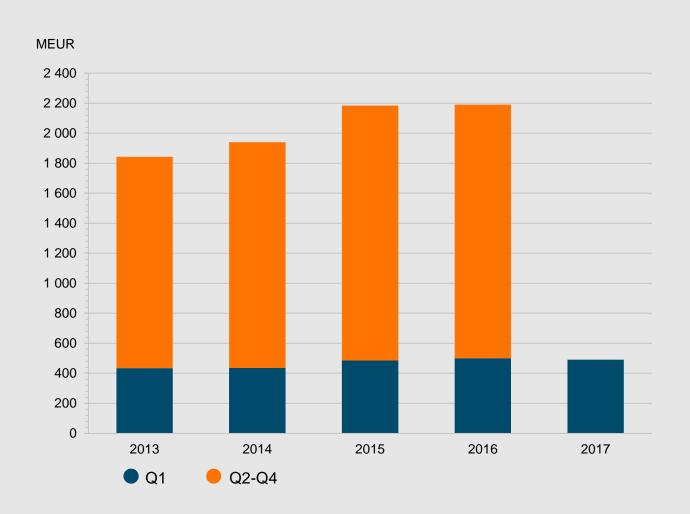
Market trends & drivers

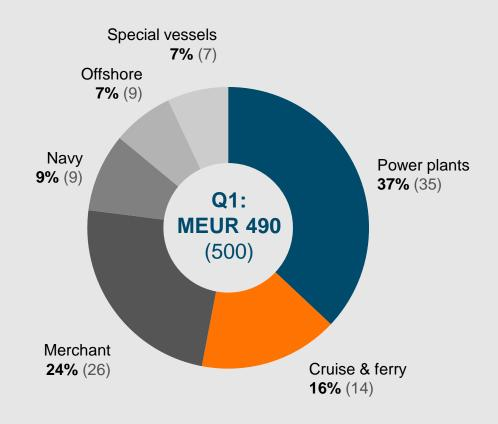
- Installed base development and installation utilisation
- Growing importance of gas as a fuel
- Need for real time monitoring and analytics
- Need to increase uptime and availability
- Focus on efficiency
- New and stricter regulations
- A dynamic global market, but with distinctive segment-specific and local needs





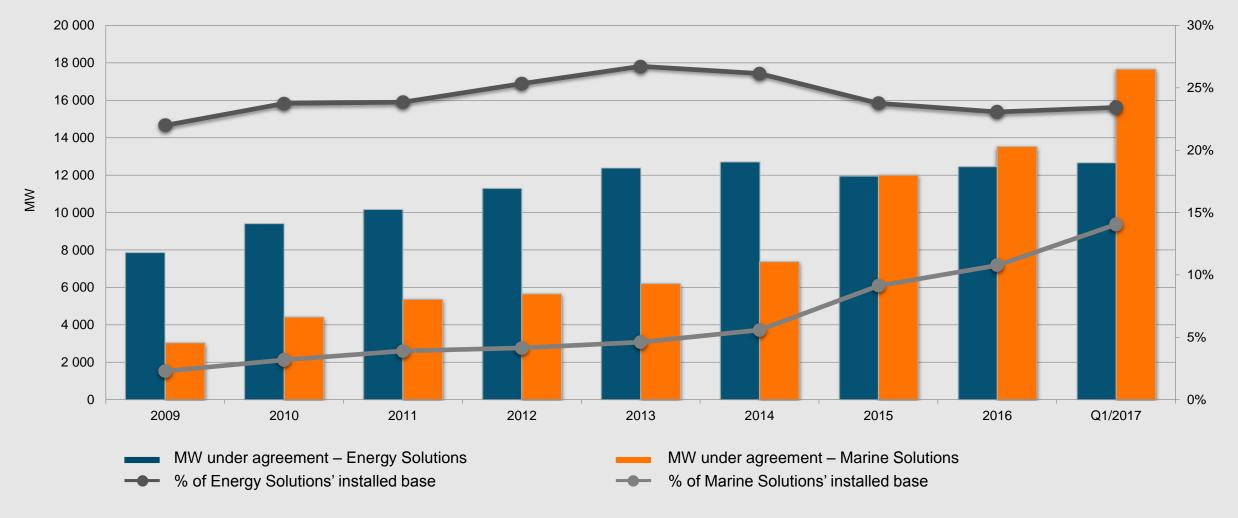
Stable development in Services' net sales







Installed base covered by service agreements





Four clear strategic initiatives for growth



Growth in existing business by improving customer loyalty

Growth through optimising customer performance

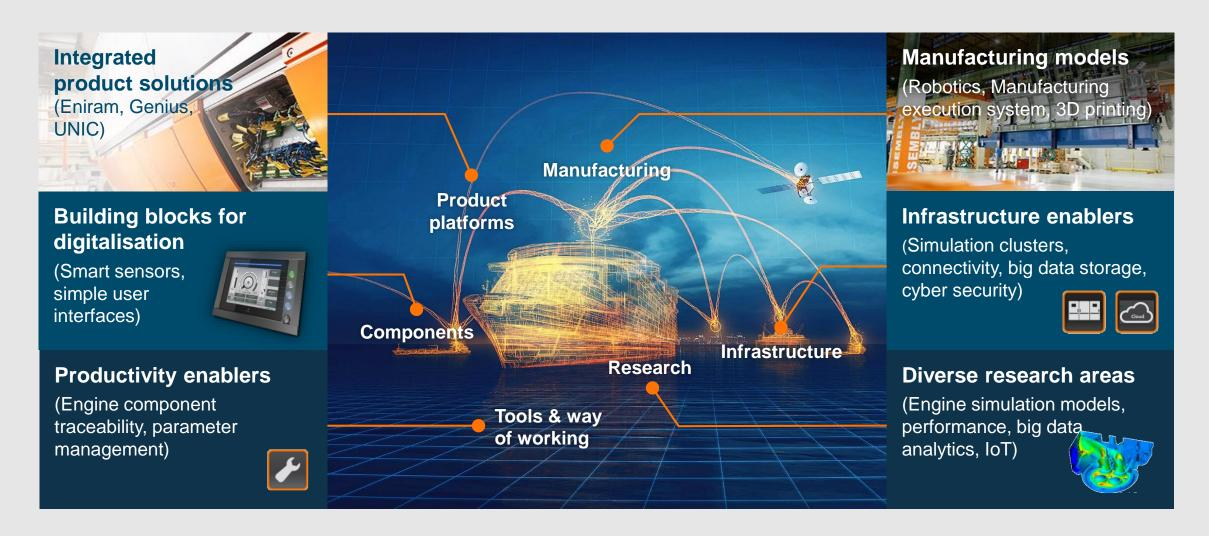
Growth through value-adding lifecycle services & projects

Growth beyond the traditional Wärtsilä installed base

PUBLIC



Wärtsilä's digital transformation



Prospects for 2017

The overall demand for Wärtsilä's services and solutions in 2017 is expected to be relatively unchanged from the previous year. Demand by business area is anticipated to develop as follows:

- Solid in Services with growth opportunities
- Good in Energy Solutions (upgraded from solid)
- Soft in Marine Solutions







THANK YOU!

IR Contact:
Natalia Valtasaari
Director, Investor & Media Relations
Tel. +358 (0) 40 187 7809
E-mail: natalia.valtasaari@wartsila.com

Navigating the Nordics 2017

© Wärtsilä PUBLIC 31 May 2017