WÄRTSILÄ CORPORATION

INTERIM REPORT JANUARY-JUNE 2011

OLE JOHANSSON, PRESIDENT & CEO 20 JULY 2011



Q2/11 Highlights

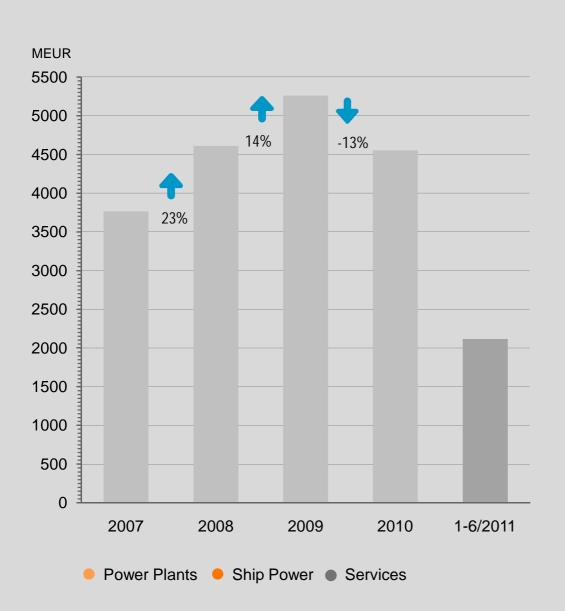


- Net sales EUR 1,036 million, -8%
- Order intake EUR 1,170 million, +5%
- Book-to-bill increased to 1.13 (0.99)
- Operating result EUR 117 million, 11.3% of net sales
- Cash flow from operating activities
 EUR -49 million
- EPS EUR 0.39 (0.43)

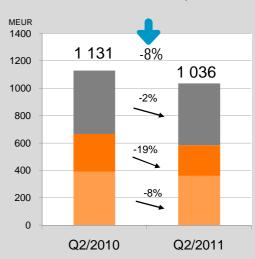
Operating result and EPS are shown excluding nonrecurring items. EPS figures have been calculated based on the new amount of shares.

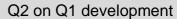


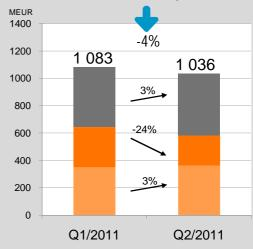
Slight decrease in net sales



Q2 on Q2 development

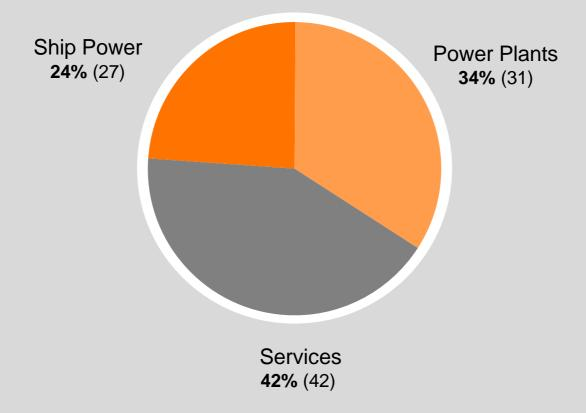






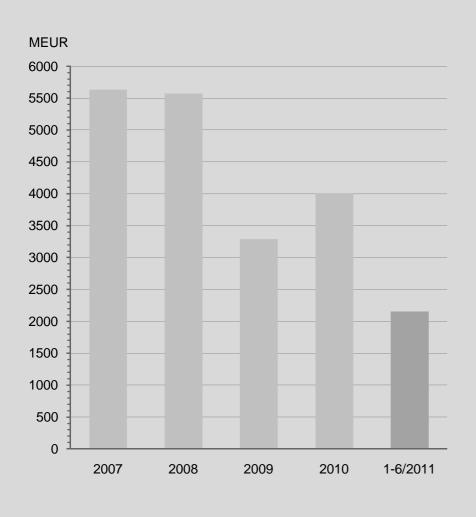


Net sales by business 1-6/2011

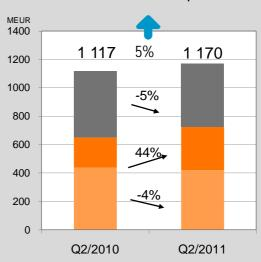


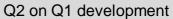


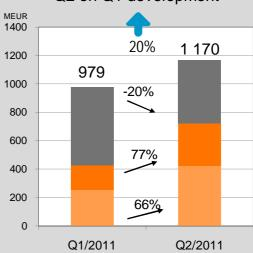
Solid order intake

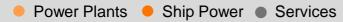


Q2 on Q2 development



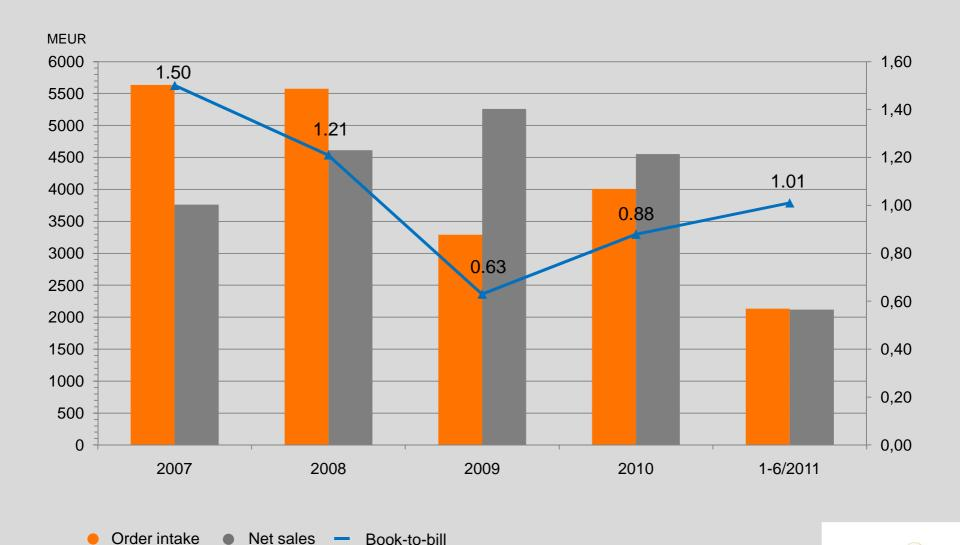








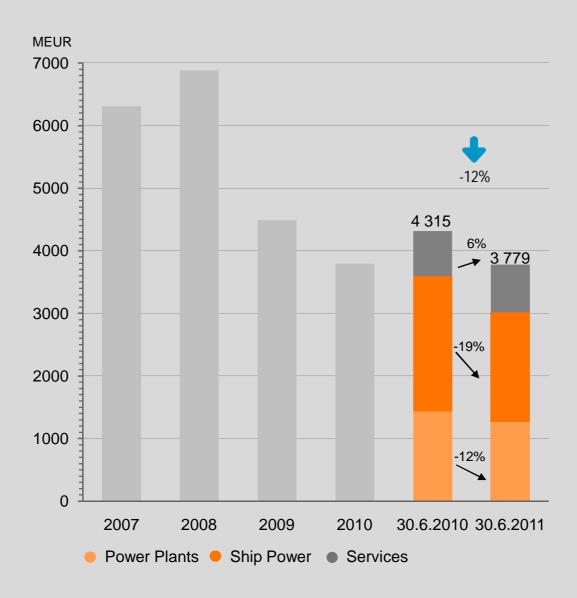
Book-to-bill ratio exceeds one



Book-to-bill

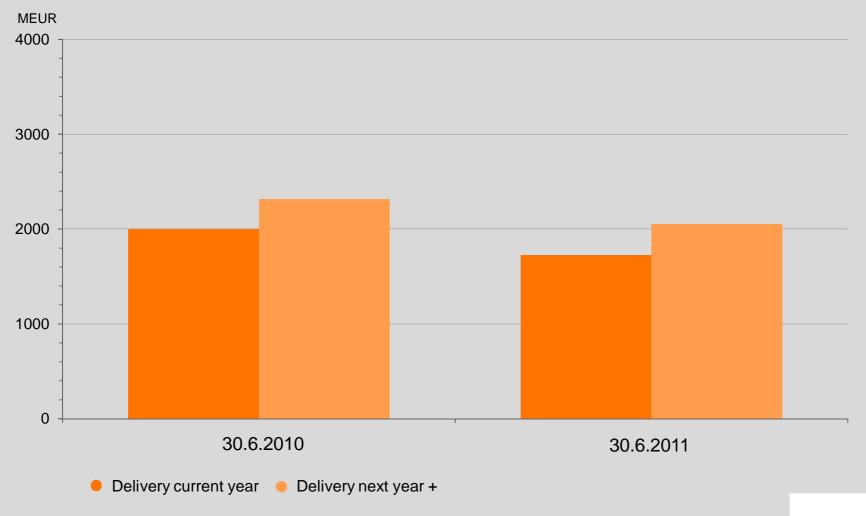


Order book development





Order book distribution



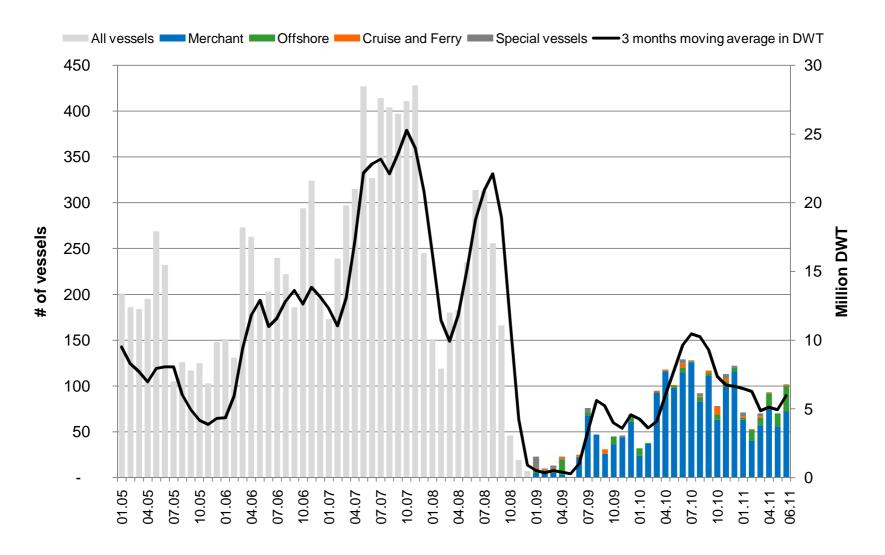


Improved profitability

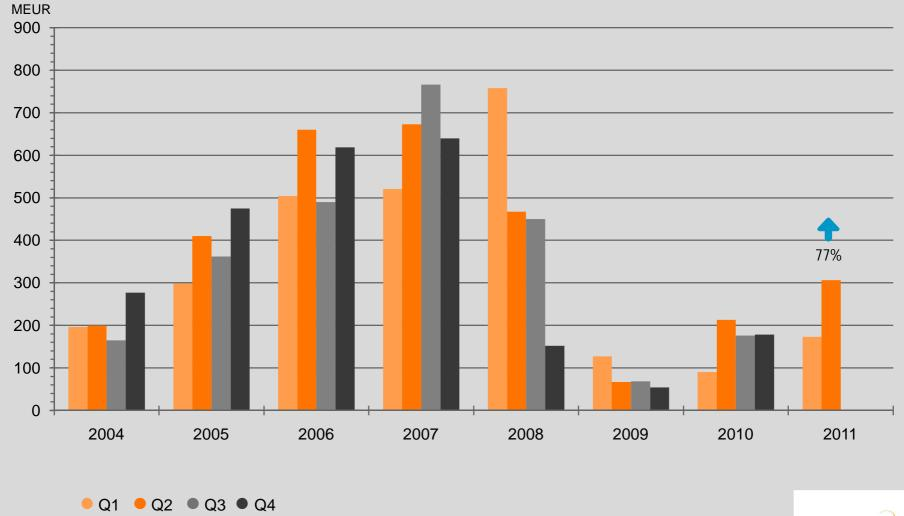




Ship Power market - contracting activity continued stable

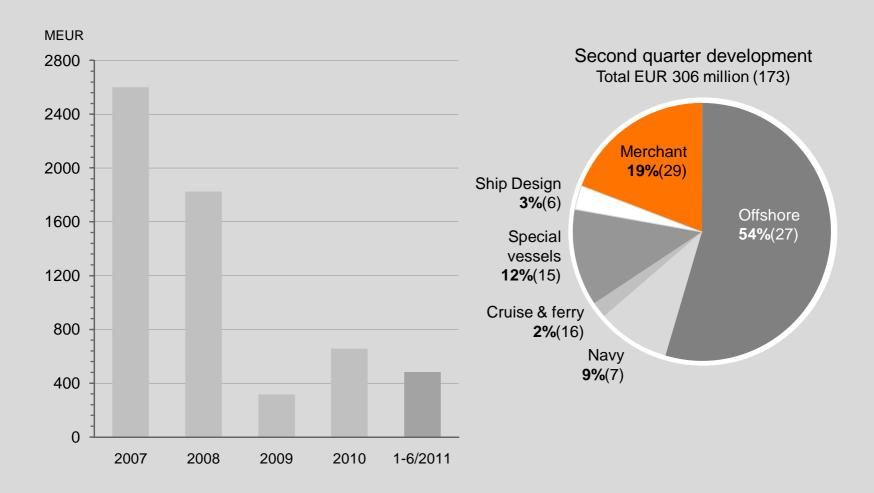


Ship Power quarterly order intake





Ship Power order intake by segment



Dual-fuel engine orders for LNG carries are booked as the joint venture Wärtsilä Hyundai Engine Company Ltd's order intake. Numbers in brackets are from Q1/2011



Ship Power market Market position of Wärtsilä's marine engines

Medium-speed main engines

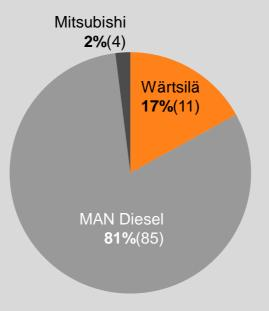
Others

17%(16)

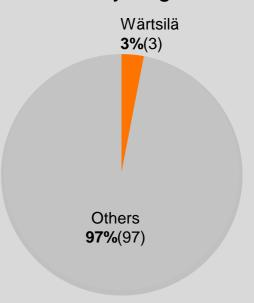
MAN Diesel **23%**(27)

Wärtsilä **44%**(42)

Low-speed main engines



Auxiliary engines



Total market volume last 12 months: 1,404 MW (1,628)

Caterpillar (MAK) 16%(15)

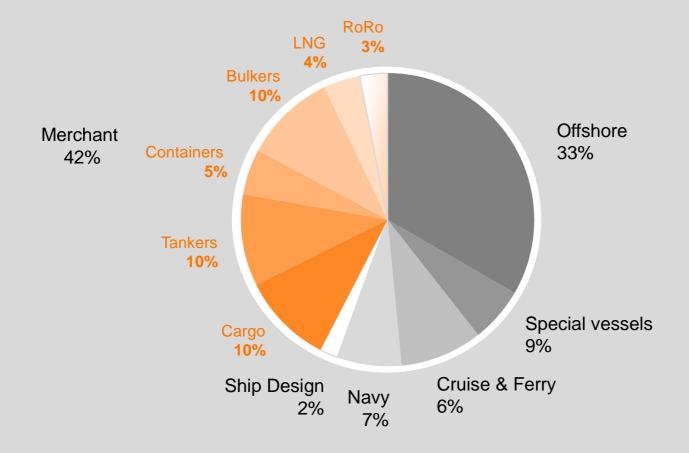
Total market volume last 12 months: 18,994 MW (17,220)

Total market volume last 12 months: 3,787 MW (4,271)

Wärtsilä's market shares are calculated on a 12 months rolling basis, numbers in brackets are from the end of the previous quarter. Wärtsilä's own calculation is based on Marine Market Database.



Ship Power order book 30 June 2011 All vessel segments represented



Total EUR 1,753 million (2,157)



Delivering total solutions



Target to be the leading system integrator in the ship building industry

Benefits of single-source supply capability:

- Reduced building time and lower costs
- Minimised project risks
- Ship design key to early lifecycle entry

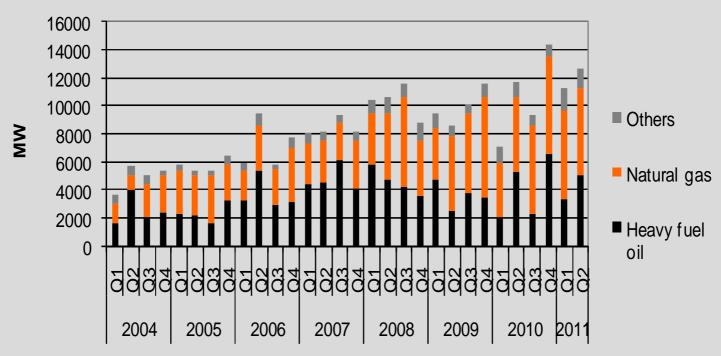
Several significant orders for delivery of total solutions received during January-June 2011 from the Offshore segment

- Scope of supply includes e.g. ship design, propulsion machinery, automation and other equipment
- Several vessels will be equipped with Wärtsilä dual-fuel engines



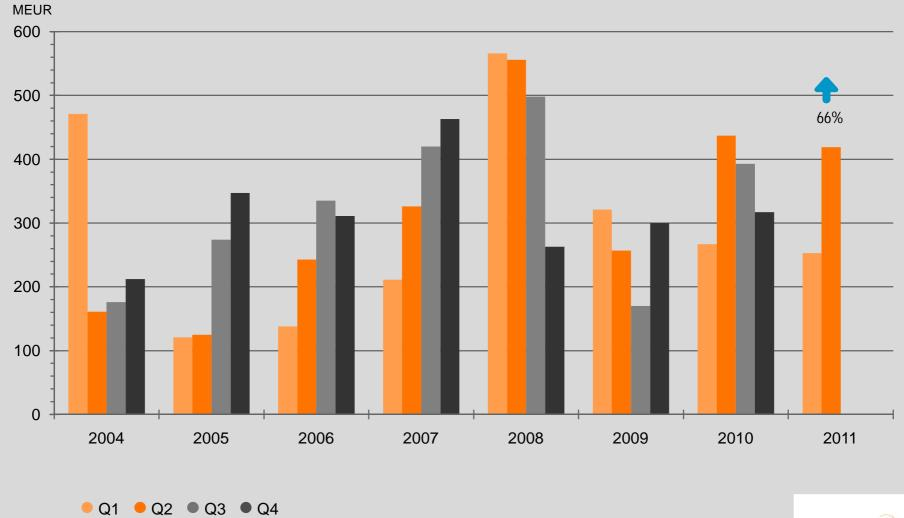
Power Plants - Markets remain solid





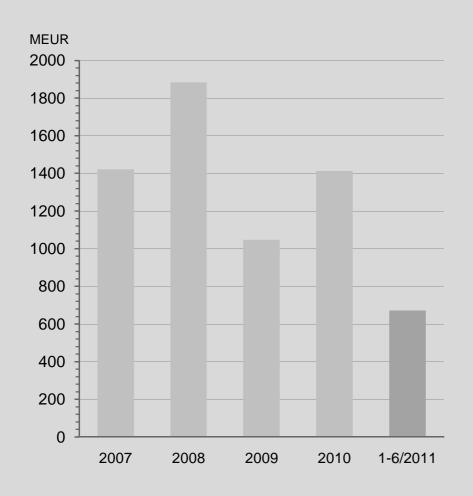


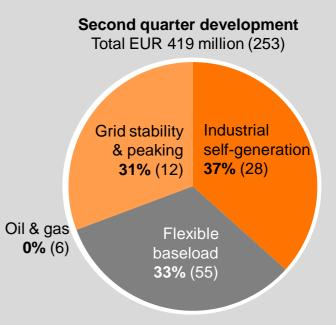
Power Plants quarterly order intake

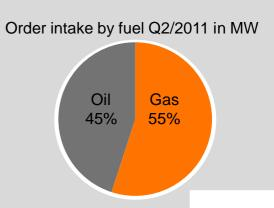




Power Plants order intake by application



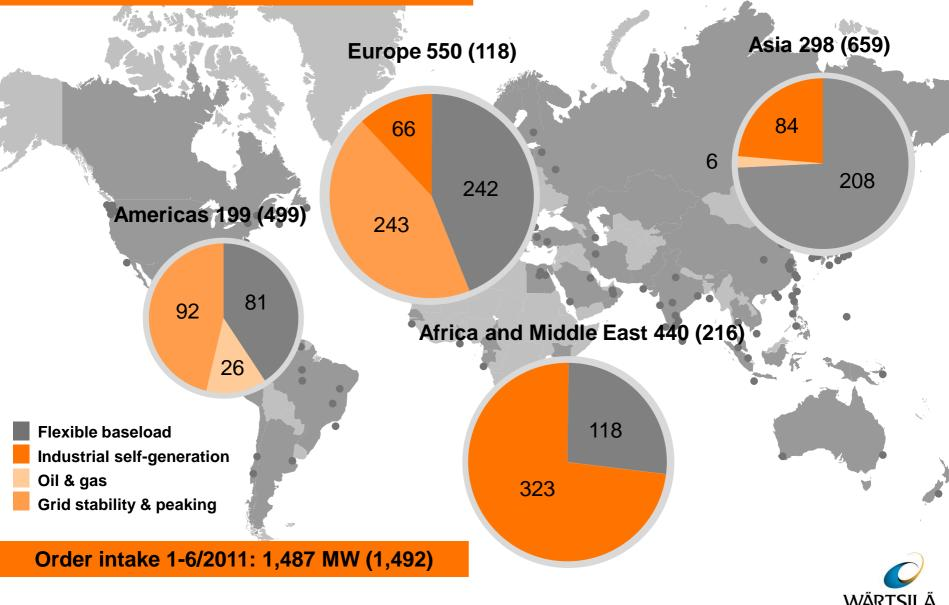




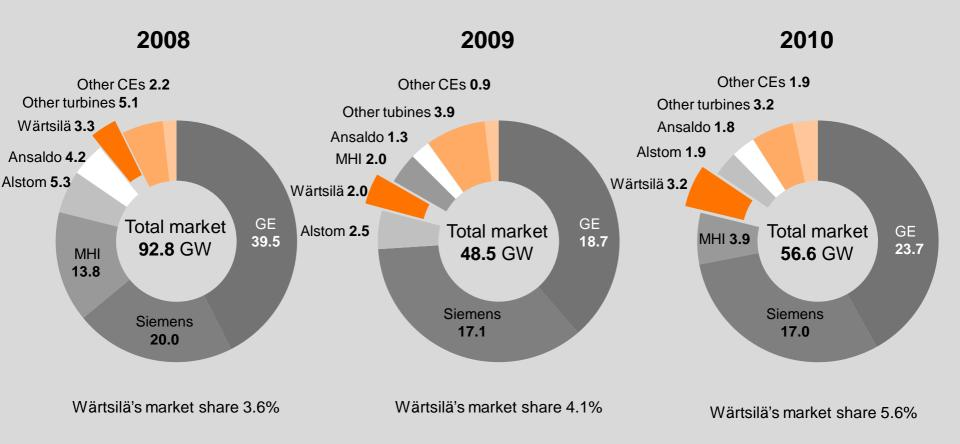
Numbers in brackets are from Q1/2011



Power Plants order intake EMEA regions strongest



Power Plants market Gas turbine and engine manufacturers



Market data includes all prime mover units over 5 MW and estimated output of steam turbines for combined cycles. The data is gathered from the McCoy Power Report and IESG. In oil and gas engine technology, Wärtsilä has a leading position.



Smart Power Generation: Elering



Target to grow strongly in the large utility gas power plants

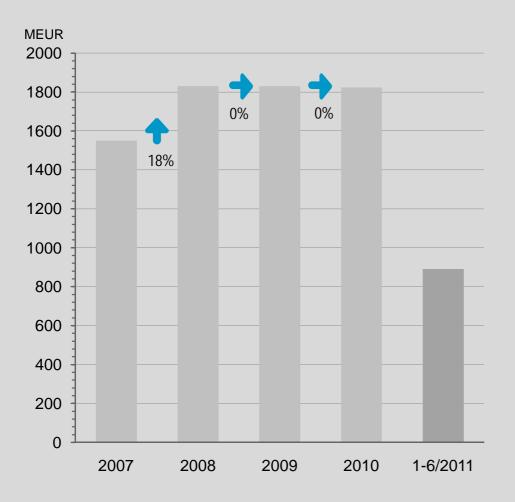
- Market for gas driven power plants growing
- Ramp down of older coal based generation and uncertainty over nuclear power will increase demand for gas based generation
- Demand increasing also in emerging markets
- Variations in renewable generation and power demand require dynamic and flexible capacity

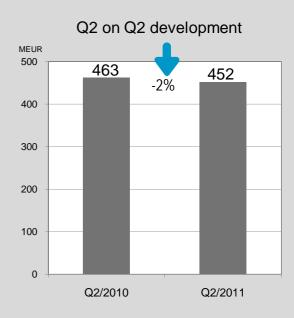
Turnkey project order from Estonia

- Contract signed with Elering AS, the Estonian transmission system operator
- Order value EUR 129 million, covers two dynamic grid reserve power plants with a total output of 250 MW
- Fast start-up capability enables response to sudden and unexpected drops in electricity supply
- Maintenance agreement to be signed



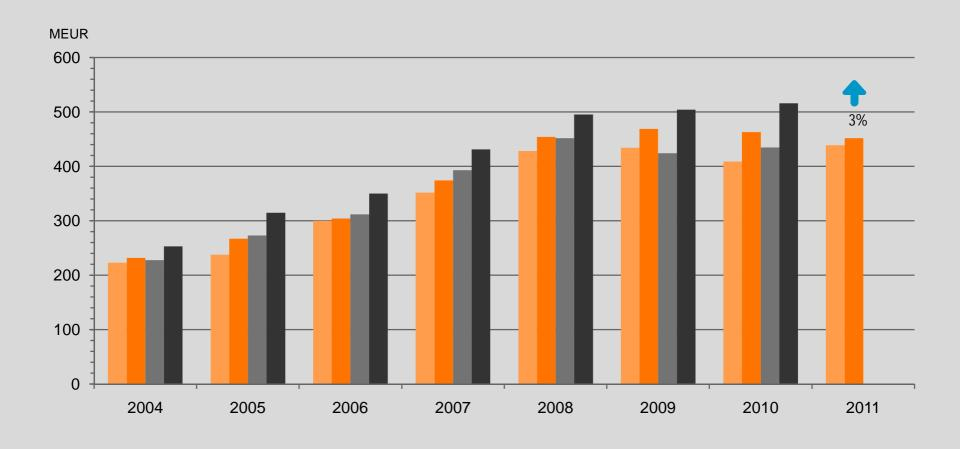
Services net sales stable







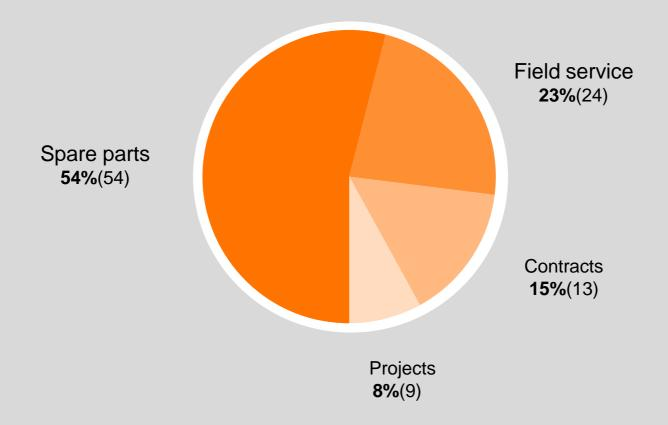
Services - Net sales by quarter







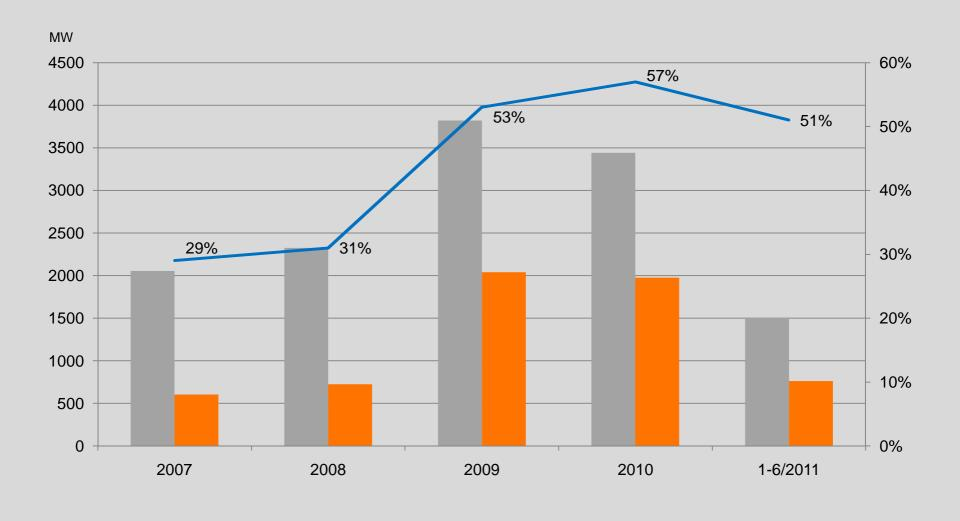
Services net sales distribution 1-6/2011



Numbers in brackets are from 1-6/2010



Development of Power Plants service agreements



Power Plants deliveries

— % of delivered MWs



O&M and maintenance agreements

Continued interest in marine service agreements



Target to grow through service agreements Continued interest in maintenance agreements seen in marine and power plant markets

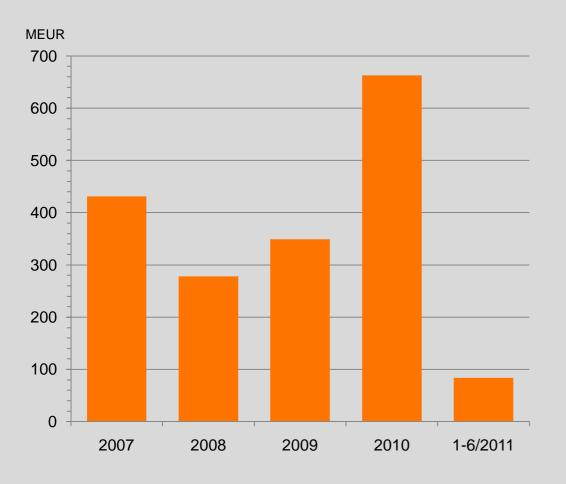
- Reduction of fixed costs
- Enhanced performance and reliability

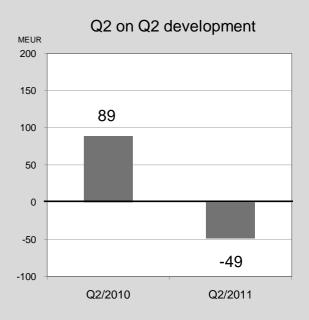
Technical management contract signed with Ceres LNG Services Ltd

- Five-year contract, based on Dynamic Maintenance Planning
- Covers twenty-four Wärtsilä 50DF dual-fuel engines in six LNG carriers
- Reduced operating costs through predictive maintenance principles and optimised engine performance



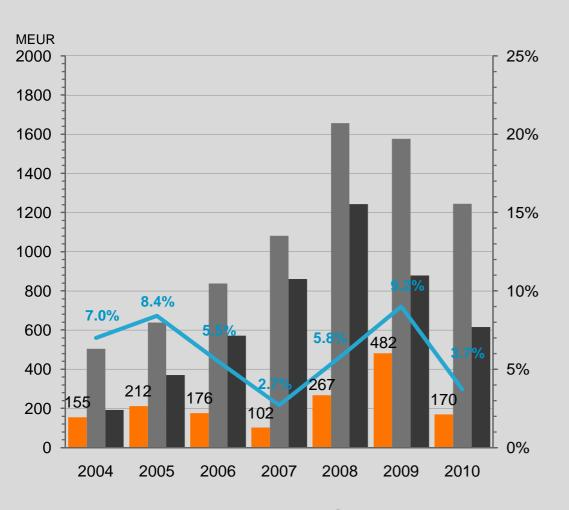
Cash flow from operating activities

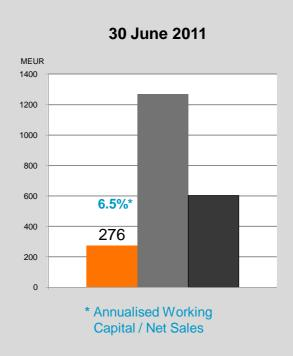


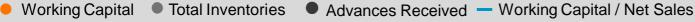




Working capital development



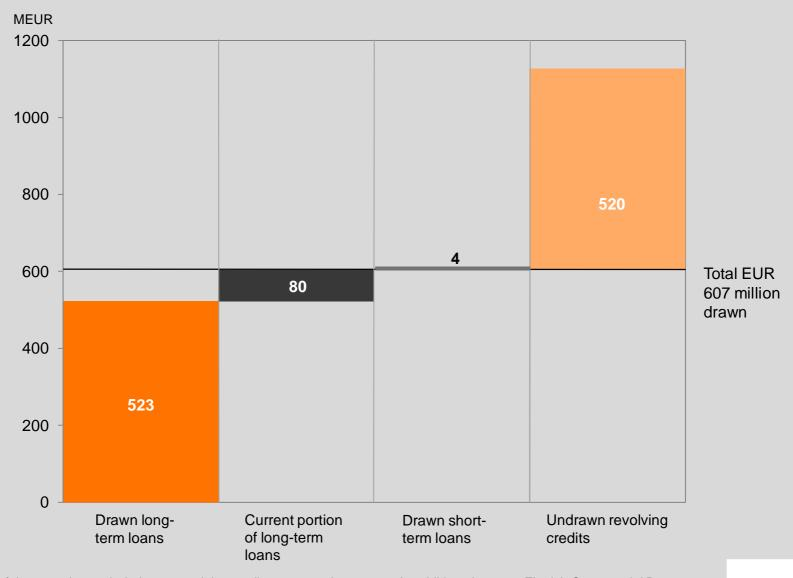




2004 figures relate to the Power Businesses



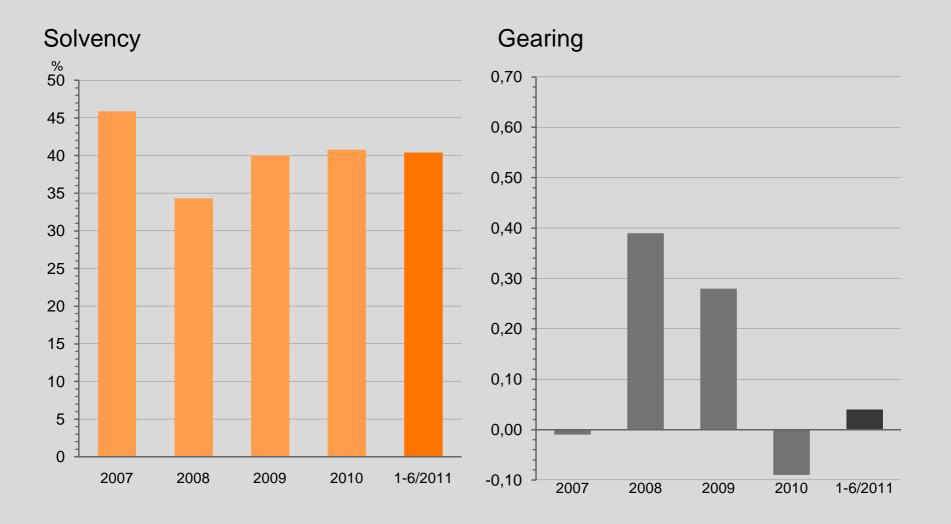
Committed loans 30 June 2011



At the end of the reporting period, drawn revolving credits amounted to 0 euro. In addition, there are Finnish Commercial Paper Programs of EUR 700 million (uncommitted).



Financial position





Restructuring programmes



- Personnel reductions of approx. 1,800 targeted, over 1,700 employees reduced to date.
- Expected annual savings approx.
 EUR 130 million, of which EUR 60 million recognised by end of 2010 and the remainder will gradually materialise during 2011.
- Nonrecurring restructuring costs approx.
 EUR 150 million, of which EUR 115 million recognised by end of 2010 and EUR 12 million recognised in January-June 2011.



Market outlook



- Ship Power: Competition and price pressure among shipbuilding suppliers expected to remain intense. Ship Power order intake expected to be significantly better in 2011 than in 2010.
- Power Plants: Recovery in the power generation market expected to continue in 2011. Power Plants' order intake expected to increase in 2011 compared to the previous year.
- Services: While Wärtsilä expects steady demand for power plant services, the overall marine service market is still expected to suffer from overcapacity and the high level of anchored fleet in 2011.



Prospects for 2011 revised



Due to weaker than expected marine service markets and the timing of power plant deliveries, Wärtsilä expects its net sales for 2011 to decline by 0-5% compared to last year.

We reiterate our expectation that operational profitability (EBIT% before nonrecurring items) will be around 11%.





IR Contact:

Pauliina Tennilä Director, Investor Relations Tel. +358 (0) 40 570 5530

E-mail: pauliina.tennila@wartsila.com